

# FUNDS QUARTERLY STATISTICAL BULLETIN

30 June 2020

#### **Contents**

1.	Net Asset Value of Funds	3
2.	Fund Categorisations – Change in aggregate NAVs and number of funds during	
	the quarter	4
3.	Sectoral Fund breakdown by Net Asset Value	5
4.	Domicile of all Funds administered in the IOM	6
5.	Asset Class of all Funds	7
6.	Legal Constitution of Collective Investment Schemes	. 8

Date issued: September 2020

#### **Enquiries**

Banking, Funds & Investment Division Isle of Man Financial Services Authority

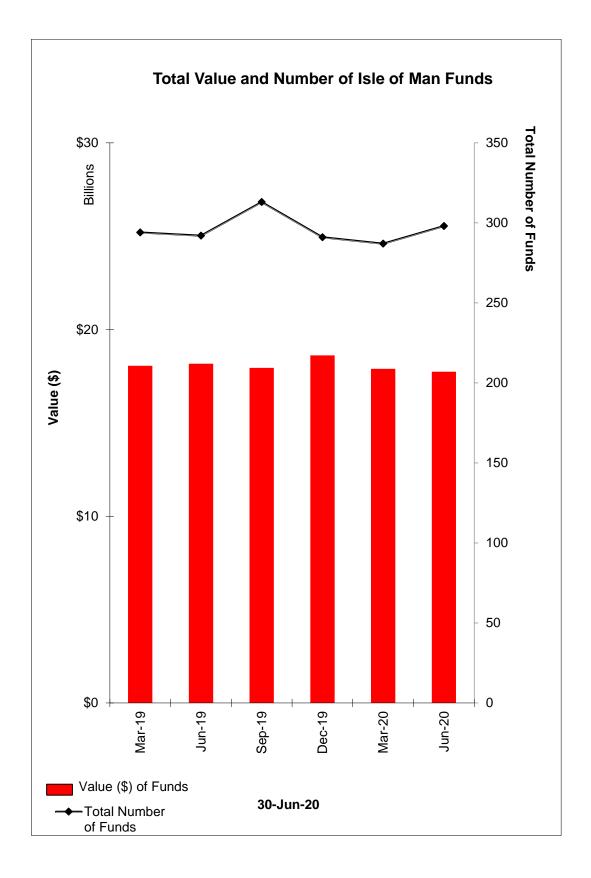
P.O. Box 58, Finch Hill House, Bucks Road, Douglas, Isle of Man, IM99 IDT

Tel: (01624) 646000 Email: <u>info@iomfsa.im</u> Website: <u>www.iomfsa.im</u>

For further details of the regulatory framework for each type of scheme please refer to the Funds page of the Authority's website.

Data for 30 June 2020 Page 2 of 8

### 1. Net Asset Value (NAV) and Number of Funds



Data for 30 June 2020 Page **3** of **8** 

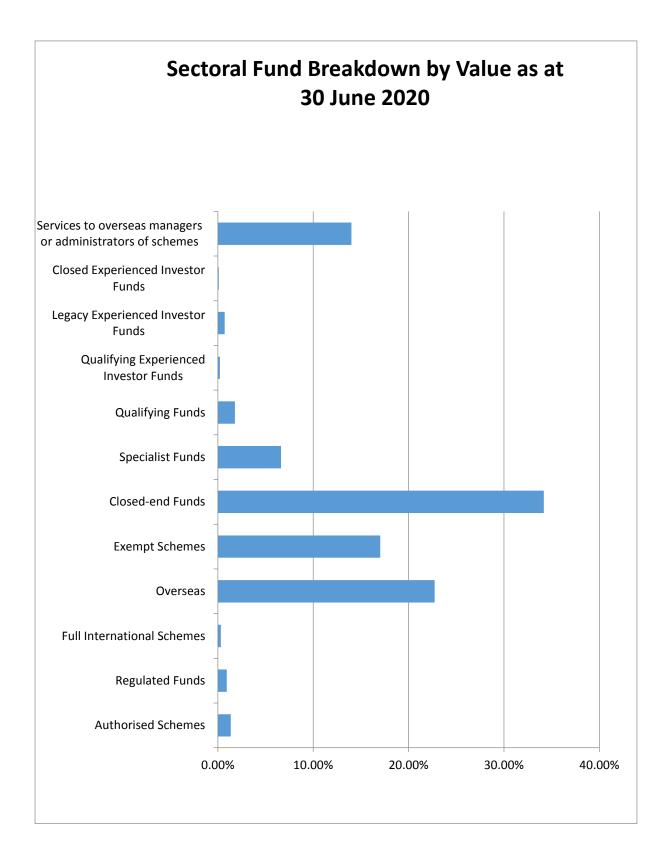
# 2. Fund Categorisations – Change in aggregate NAVs and number of funds during the quarter

Fund Type	No. of Funds	New	Ceased	NAV MAR 2020 US\$	NAV JUN 2020 US\$	NAV Quarterly % change
Authorised Schemes (retail)	3	0	0	209.90m	233.13m	+11.07%
Regulated Fund (can be retail)	4	0	0	166.87m	175.41m	+5.12%
Specialist Fund	13	2	1	1.11bn	1.06bn	-4.50%
Qualifying Fund	7	0	1	425.11m	470.57m	+10.69%
Full International Scheme (retail legacy fund)	1	N/A	0	71.62m	88.00m	+22.87%
Experienced Investor Funds ('EIF') (Legacy Funds)						
Closed EIF	2	N/A	0	4.82m	4.29m	-11.00%
Legacy EIF	4	N/A	1	118.20m	16.72m	-85.85%
Qualifying EIF	2	N/A	0	32.65m	32.61m	-0.12%
Exempt Schemes	119	17	5	2.94bn	3.51bn	+19.39%
Overseas Schemes	48	2	0	3.74bn	4.05bn	+8.29%
Services to overseas managers or administrators of schemes (previously Inward Outsourcing)	39	1	3	2.37bn	1.56bn	-34.18%
Closed-Ended Investment Companies <sup>1</sup> (CEIC)	56	0	0	6.70bn	6.54bn	-2.39%
TOTAL FOR ALL FUNDS	298	22	11	17.90bn	17.74bn	-0.89%

Data for 30 June 2020 Page 4 of 8

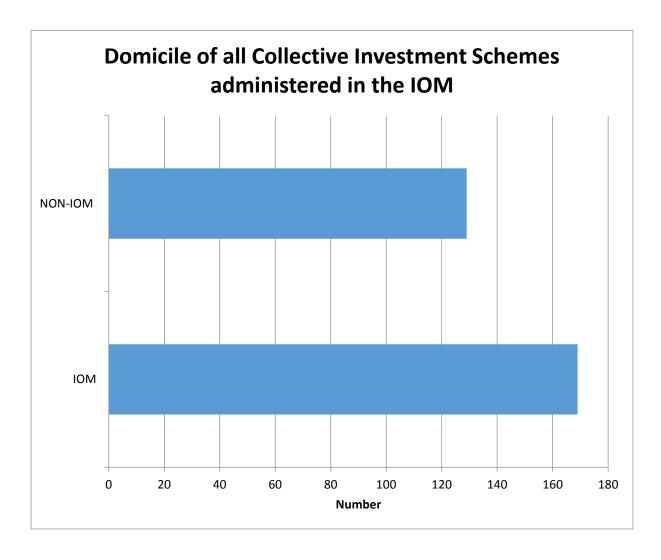
<sup>&</sup>lt;sup>1</sup> This figure covers only those Closed Ended Investment Companies for which licenceholders are required to report statistics

### 3. Sectoral Fund Breakdown by NAV as at 30 June 2020



Data for 30 June 2020 Page 5 of 8

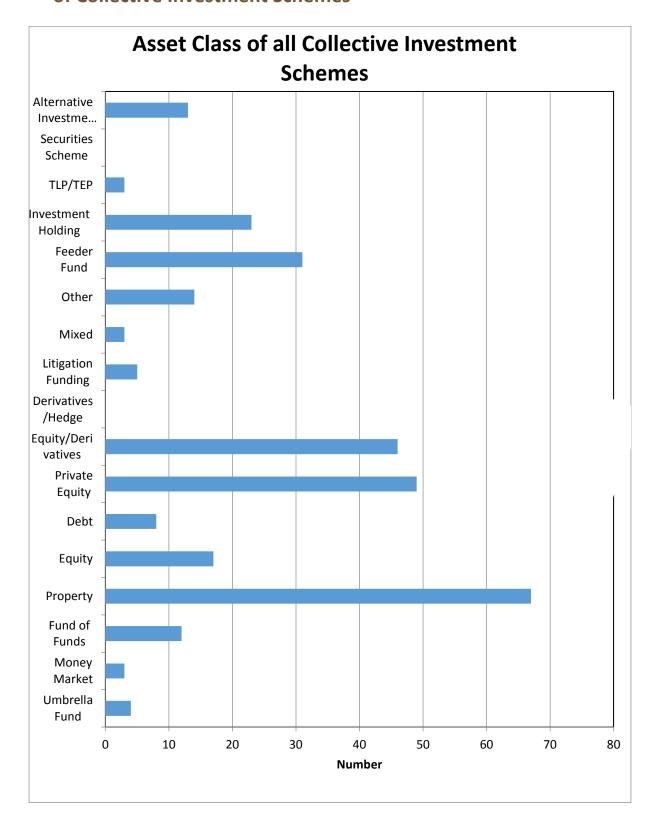
4. Domicile of all Collective Investment Schemes administered or managed in the IOM, including services to overseas managers or administrators of schemes



### Origin of non-Isle of Man schemes:

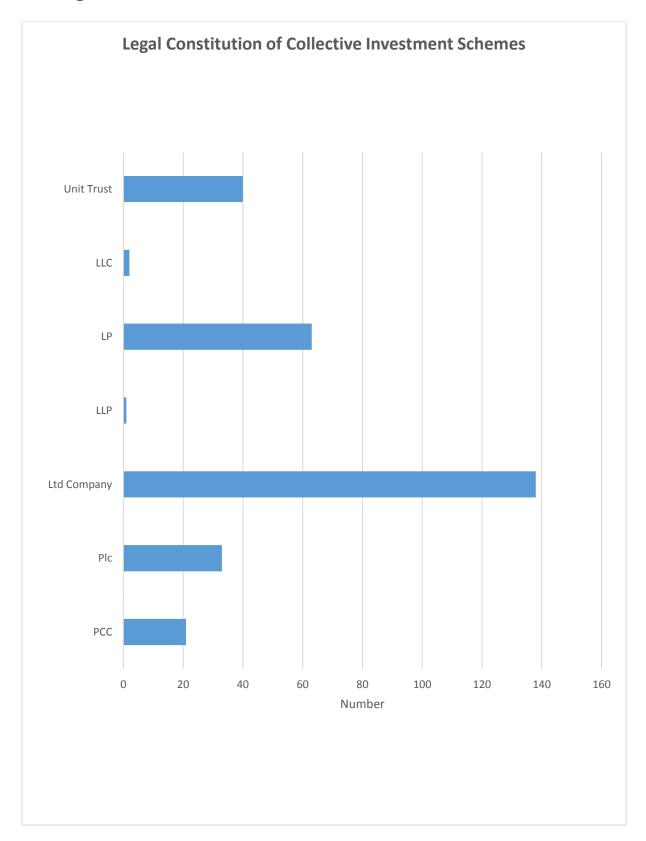
Cayman	82
BVI	32
Jersey	2
UK	4
Malta	2
Ireland	2
Guernsey	1
Bahamas	1
US	2
St Vincent	1

# 5. Asset Class of all Collective Investment Schemes Legal Constitution of Collective Investment Schemes



Data for 30 June 2020 Page **7** of **8** 

## 6. Legal Constitution of Collective Investment Schemes



Data for 30 June 2020 Page 8 of 8